

22-23 Climate Survey for Campus-based Staff

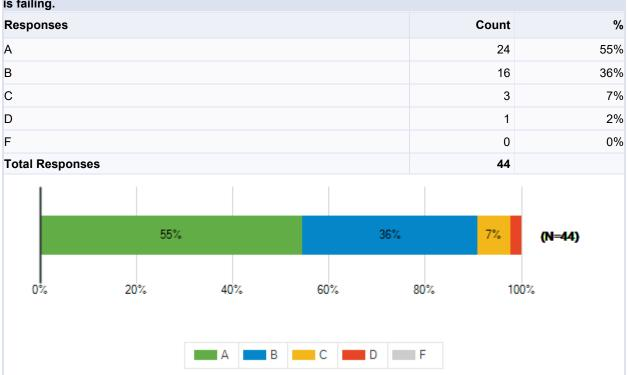
Survey Results

Thomas Elementary

Lamar Consolidated ISD February 1 - 22, 2023



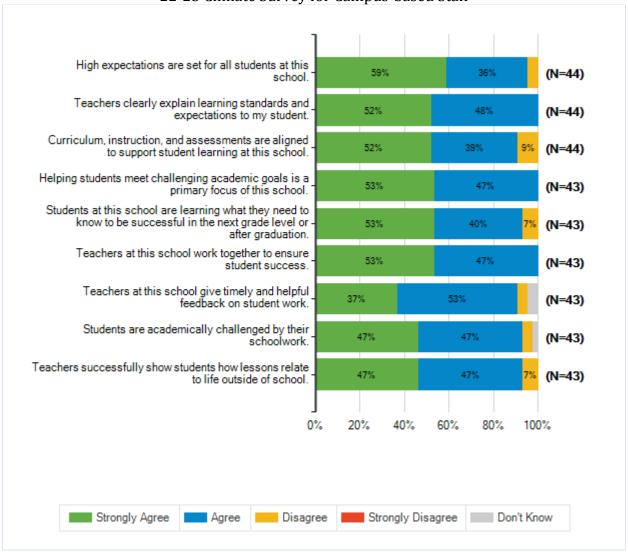
Students receive grades of A, B, C, D or F to report the quality of their work. What grade would you give the overall quality of the education at your school? On this scale, A represents outstanding, C is average and F is failing.



How strongly do you agree or disagree with each of the following statements?

Below are statements about the quality of education your students receive at this school. As you respond, please think about your experiences this school year.

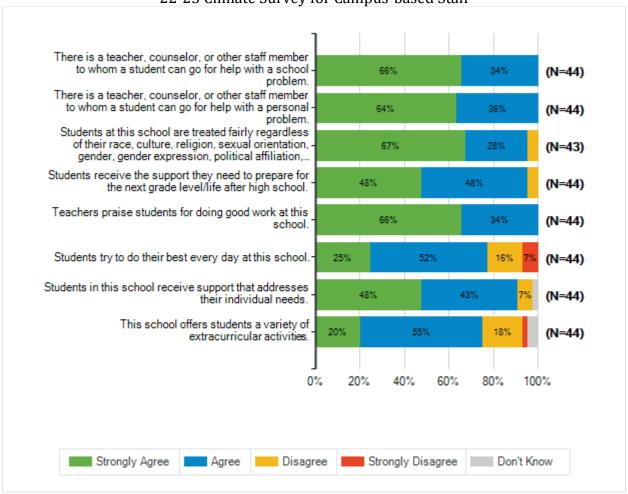
		Strongly Agree	Agree	Disagree	Strongly Disagree	Don't Know	Total Responses
	High expectations are set for all students at this school.	26	16	2	0	0	
(a)		59%	36%	5%	0%	0%	44
	Teachers clearly explain) learning standards and expectations to my student.	23	21	0	0	0	
b)		52%	48%	0%	0%	0%	44
	Curriculum, instruction, and assessments are aligned to	23	17	4	0	0	
c)	support student learning at this school.	52%	39%	9%	0%	0%	44
	Helping students meet	23	20	0	0	0	
d)	challenging academic goals is a primary focus of this school.	53%	47%	0%	0%	0%	43
	Students at this school are learning what they need to	23	17	3	0	0	
e)	know to be successful in the next grade level or after graduation.	53%	40%	7%	0%	0%	43
	Teachers at this school work	23	20	0	0	0	
(f)	together to ensure student success.	53%	47%	0%	0%	0%	43
	Teachers at this school give	16	23	2	0	2	
g)	timely and helpful feedback on student work.	37%	53%	5%	0%	5%	43
	Students are academically	20	20	2	0	1	
h)	challenged by their schoolwork.	47%	47%	5%	0%	2%	43
	Teachers successfully show	20	20	3	0	0	
(i)	students how lessons relate to life outside of school.	47%	47%	7%	0%	0%	43



How strongly do you agree or disagree with each of the following statements?

Below are statements about the support students receive at school. As you respond, please think about your experiences this school year.

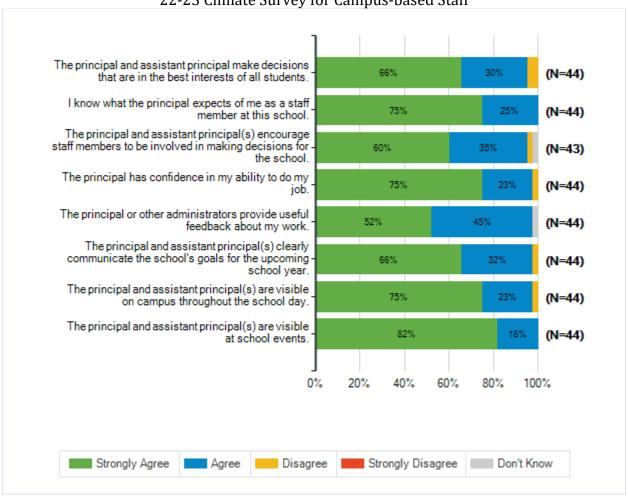
you	ır experiences this school ye	ar.					
		Strongly Agree	Agree	Disagree	Strongly Disagree	Don't Know	Total Responses
	There is a teacher, counselor, or other staff member to	29	15	0	0	0	
(a)	whom a student can go for help with a school problem.	66%	34%	0%	0%	0%	44
	There is a teacher, counselor, or other staff member to	28	16	0	0	0	
(b)	whom a student can go for help with a personal problem.	64%	36%	0%	0%	0%	44
	Students at this school are treated fairly regardless of their race, culture, religion, (c) sexual orientation, gender, gender expression, political affiliation, physical appearance or ability.	29	12	2	0	0	
(c)		67%	28%	5%	0%	0%	43
	Students receive the support they need to prepare for the	21	21	2	0	0	
(d)	next grade level/life after high school.	48%	48%	5%	0%	0%	44
	Teachers praise students for	29	15	0	0	0	
(e)	doing good work at this school.	66%	34%	0%	0%	0%	44
	Students try to do their best	11	23	7	3	0	
(f)	every day at this school.	25%	52%	16%	7%	0%	44
	Students in this school	21	19	3	0	1	
(g)	receive support that addresses their individual needs.	48%	43%	7%	0%	2%	44
	This school offers students a	9	24	8	1	2	
(h)	variety of extracurricular activities.	20%	55%	18%	2%	5%	44

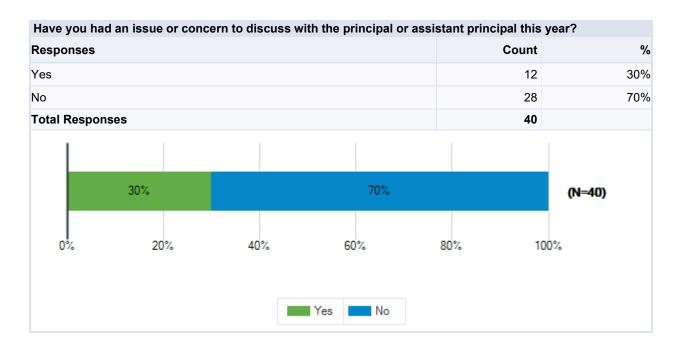


How strongly do you agree or disagree with each of the following statements?

Below are statements related to your school's leadership. As you respond, please think about your experiences this school year.

		Strongly Agree	Agree	Disagree	Strongly Disagree	Don't Know	Total Responses
	The principal and assistant principal make decisions that	29	13	2	0	0	
(a)	are in the best interests of all students.	66%	30%	5%	0%	0%	44
	I know what the principal	33	11	0	0	0	
(b)	expects of me as a staff member at this school.	75%	25%	0%	0%	0%	44
	The principal and assistant principal(s) encourage staff	26	15	1	0	1	
(c)	members to be involved in making decisions for the school.	60%	35%	2%	0%	2%	43
	The principal has confidence in my ability to do my job.	33	10	1	0	0	44
(d)		75%	23%	2%	0%	0%	
	The principal or other administrators provide useful feedback about my work.	23	20	0	0	1	
(e)		52%	45%	0%	0%	2%	44
	The principal and assistant principal(s) clearly	29	14	1	0	0	
(f)	communicate the school's goals for the upcoming school year.	66%	32%	2%	0%	0%	44
	The principal and assistant principal(s) are visible on	33	10	1	0	0	
(g)	campus throughout the school day.	75%	23%	2%	0%	0%	44
	The principal and assistant	36	8	0	0	0	
(h)	principal(s) are visible at school events.	82%	18%	0%	0%	0%	44





	bsp						
WI	nen you have had an issue o	r concern to	discuss wit	h a school ad	ministrator		
		Strongly Agree	Agree	Disagree	Strongly Disagree	Don't Know	Total Responses
	ha ar aha waa ayailahla ta	7	5	0	0	0	
a)	he or she was available to talk to you.	58%	42%	0%	0%	0%	12
	he or she was courteous	8	4	0	0	0	
b)	and listened to your concerns.	67%	33%	0%	0%	0%	12
	he or she responded to	8	4	0	0	0	
c)	your concerns in a professional manner.	67%	33%	0%	0%	0%	12
	he or she resolved your	8	3	1	0	0	
d)	concerns.	67%	25%	8%	0%	0%	12
	ne or she w	as available t	o talk to you	58%		42%	(N=12)
	he or she w	as available t	o talk to you	58%		42%	(N=12)
	he or she was cour	teous and list	ened to your concerns.	67%		33%	(N=12)
	he or she respon	ded to your c profession	oncerns in a onal manner.	67%		33%	(N=12)
	he or sh	e resolved yo	ur concerns	67%		25% 8% ((N=12)
			J				
			0%	20% 4	40% 60%	80% 100%	

How strongly do you agree or disagree with each of the following statements? Below are statements related to family engagement. As you respond, please think about your experiences this school year. **Strongly** Strongly Total **Agree** Disagree **Don't Know** Disagree **Agree** Responses 17 7 19 0 I regularly communicate with (a) parents about their child's 44 43% 39% 2% 0% 16% academic achievements. 15 18 3 0 8 Parents support me when (b) addressing an academic 44 34% 41% 7% 0% 18% problem with their child. 10 23 4 0 6 Parents support me when (c) addressing a behavior 43 14% 23% 53% 9% 0% problem with their child. 23 16 0 4 Parent input about student (d) learning needs is respected 44 52% 0% 36% 2% 9% and valued at this school. 17 0 13 6 8 Parent input is used to (e) improve instruction at this 44 30% 39% 14% 0% 18% school. I regularly communicate with parents about their 43% 39% 16% (N=44)child's academic achievements. Parents support me when addressing an academic problem 34% 41% 18% (N=44)with their child. Parents support me when addressing a behavior problem 23% 14% (N=43)with their child. Parent input about student learning needs is respected 52% 36% 9% (N=44)and valued at this school. Parent input is used to improve instruction at this 30% 39% 14% 18% (N=44)school. 0% 20% 40% 60% 80% 100%

Strongly Disagree

Don't Know

Strongly Agree

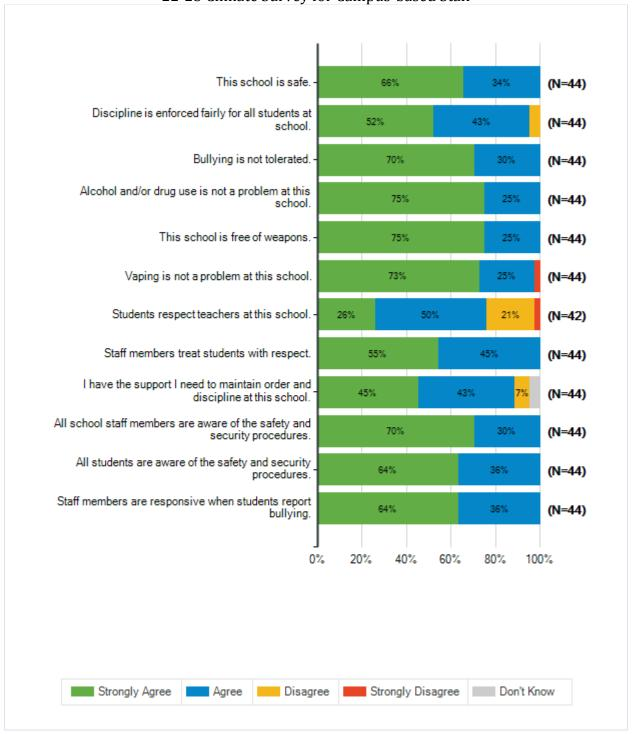
Agree

Disagree

How strongly do you agree or disagree with each of the following statements?

Below are statements related to safety and behavior. As you respond, please think about your experiences this school year.

tnis	s school year.						
		Strongly Agree	Agree	Disagree	Strongly Disagree	Don't Know	Total Responses
		29	15	0	0	0	
(a)	This school is safe.	66%	34%	0%	0%	0%	44
	Dissipling is enforced fairly for	23	19	2	0	0	
(b)	Discipline is enforced fairly for all students at school.	52%	43%	5%	0%	0%	44
		31	13	0	0	0	
(c)	Bullying is not tolerated.	70%	30%	0%	0%	0%	44
	Alashal and/or drug use is not	33	11	0	0	0	
(d)	Alcohol and/or drug use is not a problem at this school.	75%	25%	0%	0%	0%	44
	This school is free of	33	11	0	0	0	
(e)	weapons.	75%	25%	0%	0%	0%	44
	Vaping is not a problem at this school.	32	11	0	1	0	
(f)		73%	25%	0%	2%	0%	44
	Students respect teachers at	11	21	9	1	0	
(g)	this school.	26%	50%	21%	2%	0%	42
	Staff members treat students	24	20	0	0	0	
(h)	with respect.	55%	45%	0%	0%	0%	44
	I have the support I need to	20	19	3	0	2	
(i)	maintain order and discipline at this school.	45%	43%	7%	0%	5%	44
	All school staff members are	31	13	0	0	0	
(j)	aware of the safety and security procedures.	70%	30%	0%	0%	0%	44
	All students are aware of the	28	16	0	0	0	
(k)	safety and security procedures.	64%	36%	0%	0%	0%	44
	Staff members are	28	16	0	0	0	
(I)	responsive when students report bullying.	64%	36%	0%	0%	0%	44

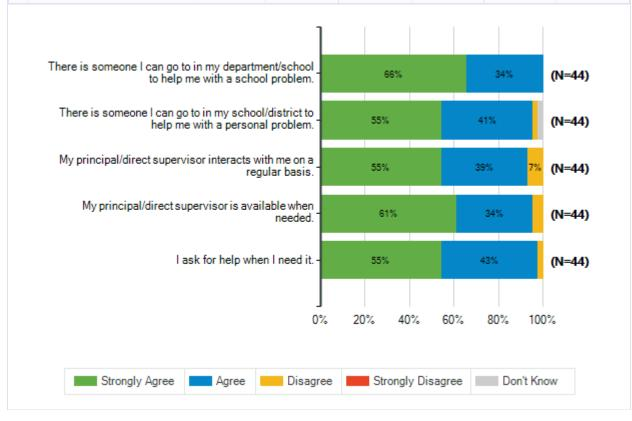


How strongly do you agree or disagree with each of the following statements? Below are statements about how your school operates. As you respond, please think about your experiences this school year. **Strongly** Strongly Total Agree Disagree **Don't Know** Disagree **Agree** Responses 22 20 0 1 (a) My instructional materials are in good condition. 44 50% 2% 0% 2% 45% 2 3 I have the materials I need — 24 15 0 (b) such as textbooks, computers 44 and visual aids — to 55% 5% 0% 7% 34% effectively teach my classes. 19 21 4 0 0 (c) My school is kept clean. 44 0% 43% 48% 9% 0% This school is well-25 17 0 0 maintained, with working air (d) conditioning and heat, 44 0% 0% 57% 39% 5% adequate lighting, and wellkept grounds. My instructional materials are in good condition. -50% 45% (N=44)I have the materials I need - such as textbooks. computers and visual aids - to effectively teach my 55% (N=44)My school is kept clean. -43% (N=44)This school is well-maintained, with working air conditioning and heat, adequate lighting, and -57% (N=44)well-kept grounds. 0% 20% 40% 60% 80% 100% Agree Strongly Agree Disagree Strongly Disagree Don't Know

How strongly do you agree or disagree with each of the following statements? Below are statements related to faculty relations and support. As you respond, please think about your experiences this school year. **Strongly** Strongly Total Agree Disagree **Don't Know** Disagree **Agree** Responses 28 15 0 0 1 Collaboration is encouraged (a) among teachers and staff at 44 64% 34% 0% 0% 2% this school. I feel respected and 29 14 0 0 (b) supported by the principal 44 and other administrators at 66% 32% 2% 0% 0% this school. 27 15 1 0 1 I feel respected and (c) supported by other teachers 44 61% 2% 34% 2% 0% at this school. 29 14 0 0 (d) I enjoy working at this school. $\frac{}{66\%}$ 44 32% 2% 0% 0% Collaboration is encouraged among teachers and staff 64% at this school. I feel respected and supported by the principal and 66% other administrators at this school. I feel respected and supported by other teachers at 61% this school. I enjoy working at this school. 66% (N=44)0% 20% 40% 60% 80% 100% Strongly Agree Agree Disagree Strongly Disagree Don't Know

How strongly do you agree or disagree with each of the following statements? Below are additional statements about staff support. As you respond, please think about your experiences this school year.

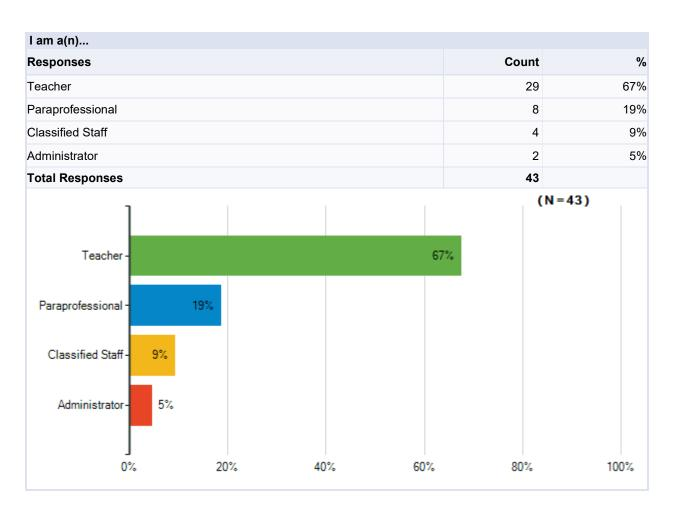
		Strongly Agree	Agree	Disagree	Strongly Disagree	Don't Know	Total Responses
	There is someone I can go to in my department/school to	29	15	0	0	0	
(a)	help me with a school problem.	66%	34%	0%	0%	0%	44
	There is someone I can go to	24	18	1	0	1	
(b)) in my school/district to help me with a personal problem.	55%	41%	2%	0%	2%	44
	My principal/direct supervisor interacts with me on a regular basis.	24	17	3	0	0	
(c)		55%	39%	7%	0%	0%	44
	My principal/direct supervisor	27	15	2	0	0	
(d)	My principal/direct supervisor is available when needed.	61%	34%	5%	0%	0%	44
		24	19	1	0	0	
(e)	I ask for help when I need it.	55%	43%	2%	0%	0%	44



How strongly do you agree or disagree with each of the following statements? Below are additional statements about the professional development you have received throughout your time with Lamar CISD. **Strongly** Strongly Total Agree Disagree **Don't Know** Disagree **Agree** Responses 16 23 5 0 0 LCISD offers quality (a) professional development 44 36% 52% 11% 0% 0% opportunities. I have been provided with professional development 19 22 3 0 0 (b) opportunities and/or training to meet the current 44 43% 50% 7% 0% 0% requirements and expectations of my job. 0 0 22 21 1 I feel prepared to meet the 44 needs of my students. 0% 0% 50% 48% 2% 22 17 0 I am provided resources to (d) meet the needs of my 44 50% 39% 9% 0% 2% students. LCISD offers quality professional development 36% 52% (N=44)opportunities. I have been provided with professional development opportunities and/or training to meet the current-43% 50% requirements and expectations of my job. I feel prepared to meet the needs of my students. -50% 48% I am provided resources to meet the needs of my 50% 39% (N=44)students. 0% 20% 40% 60% 80% 100% Strongly Agree Disagree Strongly Disagree Don't Know Agree

Overall Perceptions of Equity Thinking about Lamar CISD, how strongly do you agree or disagree with each of the following statements? Strongly Strongly **Total** Agree Disagree **Don't Know** Agree Disagree Responses 25 2 16 1 0 All students have equitable (a) access and opportunity to 44 2% 57% 36% 0% 5% succeed. 7 15 16 6 0 The district distributes (b) resources equitably to all 44 34% 36% 14% 0% 16% schools in the district. The district equitably 25 16 0 2 represents students and (c) families of diverse 44 57% 36% 2% 0% 5% backgrounds. 23 18 2 0 1 (d) The district treats students equitably. 44 52% 41% 5% 0% 2% 17 0 19 5 3 Curriculum materials are 44 culturally diverse. 39% 43% 11% 0% 7% All students have equitable access and opportunity to 57% 36% (N=44)succeed. The district distributes resources equitably to all 34% 36% 16% (N=44)schools in the district. The district equitably represents students and 57% 36% (N=44)families of diverse backgrounds. The district treats students equitably. -52% 41% (N=44)Curriculum materials are culturally diverse. -39% 43% 0% 20% 40% 60% 80% 100% Strongly Agree Agree Disagree Strongly Disagree Don't Know

Culture and Climate Thinking about your school, how strongly do you agree or disagree with each of the following statements? Strongly Strongly Total Agree Disagree **Don't Know** Agree Disagree Responses School leaders and staff at 31 12 0 0 1 (a) my student's school are welcoming to families of all 44 70% 27% 2% 0% 0% cultures. School leaders and staff at 12 0 0 30 1 my student's school are 43 welcoming to families of all 70% 28% 2% 0% 0% economic backgrounds. School leaders and staff at 31 12 1 0 0 my student's school are welcoming to families of all 44 70% 27% 2% 0% 0% races/ethnicities. School leaders and staff at 31 12 0 0 1 my student's school are welcoming to families of all 44 70% 27% 2% 0% 0% religions. School leaders and staff at 31 12 1 0 0 my student's school are (e) welcoming to families who 44 70% 27% 2% 0% 0% speak languages other than English. School leaders and staff at my student's school are 70% (N=44)welcoming to families of all cultures. School leaders and staff at my student's school are 70% (N=43)welcoming to families of all economic backgrounds. School leaders and staff at my student's school are 70% welcoming to families of all races/ethnicities. School leaders and staff at my student's school are 70% 27% welcoming to families of all religions. School leaders and staff at my student's school are welcoming to families who speak languages other than -70% (N=44)English. 0% 20% 40% 60% 80% 100% Strongly Agree Agree Disagree Strongly Disagree Don't Know

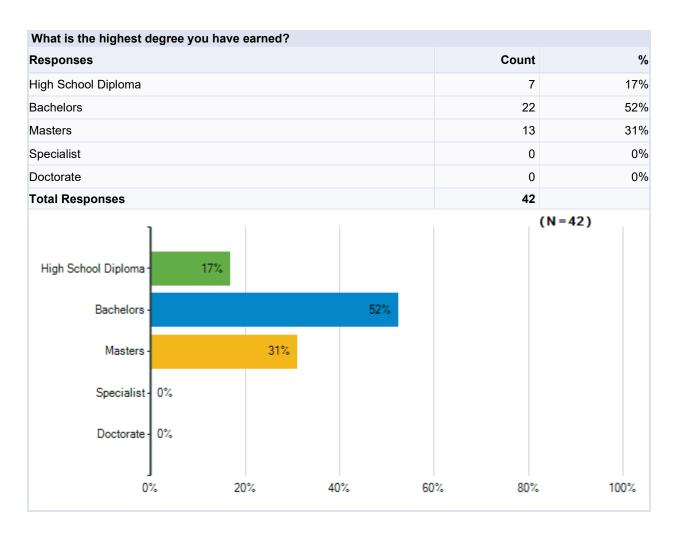


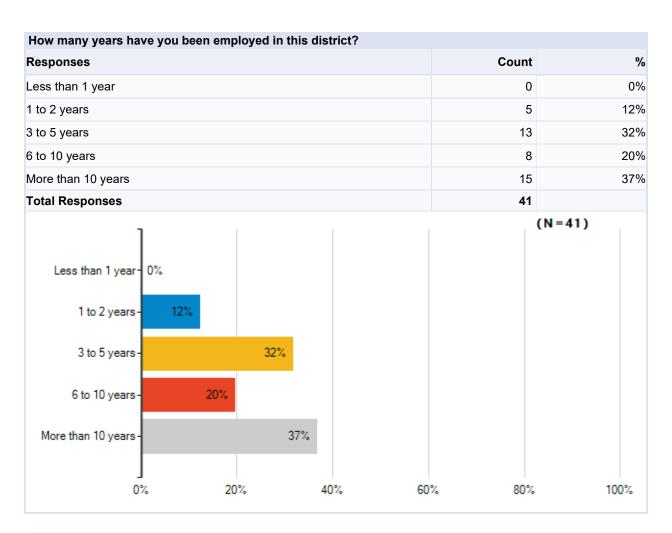
Responses	Count	%
Pre-Kindergarten	2	
Kindergarten	9	35%
Grade 1	7	27%
Grade 2	6	23%
Grade 3	10	38%
Grade 4	9	35%
Grade 5	9	35%
Grade 6	0	0%
Grade 7	0	0%
Grade 8	1	4%
Grade 9	0	0%
Grade 10	0	0%
Grade 11	0	0%
Grade 12	0	0%
Total Unique Responses	26	
Total Responses	53	
Pre-Kindergarten - 8% Kindergarten - 35% Grade 1 - 27% Grade 2 - 23% Grade 3 - 38% Grade 4 - 35% Grade 5 - 35% Grade 6 - 0% Grade 7 - 0% Grade 8 - 4% Grade 9 - 0% Grade 10 - 0% Grade 11 - 0% Grade 11 - 0%		(N=26)
Grade 12 - 0%		
J		

Note: Multiple answers per participant possible. Percentages added may exceed 100 since a participant may select more than one answer for this question.

Responses	Count	%
Language Arts	16	62%
Mathematics	13	50%
Science	13	50%
Social Studies	13	50%
Foreign Languages	0	0%
Art, Music, Other Performing Arts	2	8%
Special Education	5	19%
· English Language Learners	6	23%
Physical Education	1	4%
Career/Vocational	1	4%
Not Applicable	0	0%
Other (Please specify)	0	0%
Total Unique Responses	26	070
Total Responses	70	
Language Arts Mathematics Science Social Studies Foreign Languages Art, Music, Other Performing Arts Special Education English Language Learners Physical Education Career/Vocational Not Applicable Not Applicable	•	

Note: Multiple answers per participant possible. Percentages added may exceed 100 since a participant may select more than one answer for this question.





Responses	Count	%	
Asian		0	0%
Native Hawaiian or Pacific Islander		0	0%
Black or African American		2	5%
Multi-Racial		1	3%
Hispanic or Latino		5	13%
White		30	77%
American Indian and Alaska Native		1	3%
Total Responses		39	
Asian - Native Hawaiian or Pacific Islander - Black or African American- Multi-Racial - Hispanic or Latino-	0% 5% 3%		
White-		77%	
American Indian and Alaska Native	3%		

0%

20%

40%

60%

80%

100%